


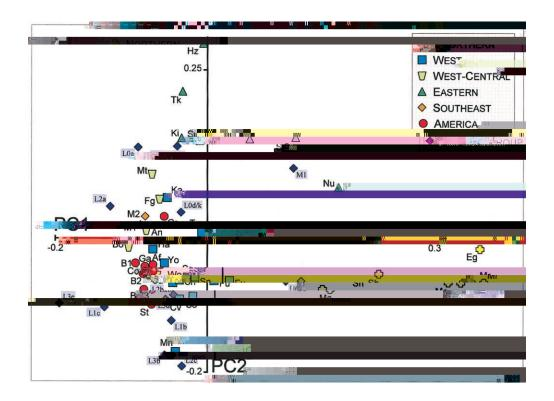
## Population Samples

Ta 1


	The same and the same of the s
	H S-I S
Н	( -16,000)
L1*	187-189-223-278-311
L0 *	129-148-172-187-188G-189-223-230-311-320
L0 1	129-148-168-172-187-188G-189-223-230-311-320
L0 2	148-172-187-188G-189-223-230-311-320
L0	129-187-189-223-230-243-311



1 F Y A A Y A E



Ta 3



b A y